

T(P)GS-H7624XT

24 GT + 6 10G Copper M12 Push-Pull X-coded (PoE) EN50155 Managed Ethernet Switch w/optional L3L/L3 & Cybersecurity, **WVI** input





































OVERVIEW

Lantech T(P)GS-H7624XT is a high-performance OS5 Ethernet switch with 24 10/100/1000T + 6 100M/1G/2.5G/5G/10G Copper PoE switch (total 30 ports) w/ M12 X-coded Push-Pull lock connectors (IEC 61076-2-010). The OS5 platform supports L3/L2, IPv6/v4, NAT**, standardized ITU G.803 ring, IEC62443-4-2 certified cybersecurity, Macsec**, PTP v2** as well as ETBN TTDP** protocol suitable for the future-proof modern network.

Lantech OS5 platform is equipped with complete L2 management and L3 communication protocols incl. dynamic routing, multicast routing, hardware NAT and ETBN TTDP; optional PTP, MacSec to be upgradable

The switch runs on the Lantech OS5 platform which is powerful with complete Layer 2 management features and major L3 protocols inclusive of RIP, OSPF, PIM, DVMRP, IEC61375-2-5 (ETBN), and hardware-based NAT. It also supports optional Macsec for authentication and encryption between two Macsec devices. The optional PTP V2 and gPTP support transparent clock, boundary clock and ordinary clocks with 2-step processing that synchronizes network time accuracy to sub-microseconds. To learn more about the Lantech OS5 Platform, please refer to Lantech **OS5 Software Datasheet**

Certified cybersecurity development process with IEC 62443-4-1, and IEC 62443-4-2* certificate with physical tamper resistance and detection for integrity and authenticity of the boot process

Lantech OS5 platform is designed with a high standard of cybersecurity to prevent threats from network attacks. To ensure the safety and reliability of communication networks, Lantech software development is certified with IEC 62443-4-1 security process standards and the switch is also certified with IEC 62443-4-2*. The switch uses roots of trust to verify the integrity and authenticity of the firmware, software, and configuration data needed for the switch's

To learn more about Lantech cybersecurity software solutions, please refer to Lantech OS5 Software Datasheet



Support Restful API for better switch performance; Auto-provisioning* for firmware/configuration update

The switch supports Restful API that uses JSON format to access and use data for GET, PUT, POST and DELETE types to avoid traditional SNMP management occupying CPU utilization. The OPEN API document format for Restful API can greatly improve central management efficiency for various applications including fleet management and AIOT

It also supports auto-provisioning for switch to auto-check the latest software image and configuration through TFTP server.

Optional IEC 61375-2-5/3-4 ETBN/ECN TTDP protocol, RNAT and proprietary DHCP and VLAN over TTDP

Lantech optional L3L/L3 license includes IEC 61375-2-5 and 3-4 ETBN standardized TTDP protocol that automatically assigns the switch IP address reflecting its location to adapt with various train-car arrangements of the operator's plan. With RNAT (railway NAT), each car device's IP address can be routed to the specific server and proprietary DHCP and VLAN over TTDP to help manage fixed IP address per device as well as the segmentation of VLAN in ECN.

Redundant dual WVI power input w/ power transient, inrush current, polarity reverse and overheat protection

The T(P)GS-H7624XT WVI model accepts 16.8~137.5VDC dual inputs with galvanic isolation to PoE and all Ethernet ports. The switch incorporates a power protection circuit to safeguard against potential adverse effects and hazards from power transients (surges, spikes, power fluctuations). It is also designed to clamp inrush current and protect from polarity reversal damage. The switch will automatically disable power output when the switch ambient temperature is over 85°C and re-boot when the temperature is back to normal.

Up to 24 PoE at/af and 22 PoE include 20 IEEE 802.3at/af and 2 T4 PoE bt/at/af ports w/advanced PoE management and PoE galvanic isolation with max PoE budget, support Perpetual/Fast PoE Compliant with 802.3 bt/at/af standard, the PoE model is able to feed 24 or 20 PoE ports up to 30 Watt@ for various

PD devices and 2 T4 PoE IEEE 802.3bt to feed PoE up to 90 Watt@. The switch supports 120W PoE budget. It supports advanced PoE management including PoE detection and scheduling. PoE detection can detect if the connected PD hangs then restart the PD; PoE scheduling is to allow a pre-set power feeding schedule upon a routine timetable. Each PoE port can be Enabled/disabled, get the voltage, current, Watt, and temperature info displayed on WebUI.

Perpetual and Fast PoE provides immediate and continuous power to devices during PSE switch reboots.

The PoE galvanic isolation provides insulation between the power input to PoE Ethernet ports, preventing cabling and grounding incidents from damaging the Ethernet switch. The efficiency of the galvanically decoupled voltage converters can reach above 90%

Support RTC (Real Time Clock) with longevity golden capacitor

Our switch supports RTC which is powered by a golden capacitor, ensuring accurate real-time event logs for all times. Unlike traditional batteries, golden capacitors offer superior reliability, and longevity, without a need to change battery.

User-friendly GUI, Auto topology drawing, Enhanced Environmental Monitoring

The user-friendly UI, innovative auto topology drawing, and topology demo make the switch much easier to get hands-on. The complete CLI enables professional engineers to configure settings by command line. It supports enhanced environmental monitoring for actual input voltage, current, switch ambient temperature and total power load



Out-Of-Band management

OOB management allows a separate and secure method to access and manage the switch even when the primary network is inaccessible.

Editable configuration file; USB port for import/export configuration

The configuration file of the switch can be imported and edited with a word processor for the following switches to configure with ease. The USB data port can import/export the configuration from/to the USB dongle and also to upgrade firmware. It supports USB console port that allows CLI access.

Event log & message; 2DI + 2DO; Factory default pin

The switch provides 2DI and 2DO. When disconnection of the specific port is detected; DO will activate the signal LED to alarm. DI can integrate the sensors for events and DO will trigger the outside alarm and the switch will send alert information to IP network with traps. The factory reset pin can restore the setting to factory default.

Optional smart bypass protection on dual/quad 10G copper ports

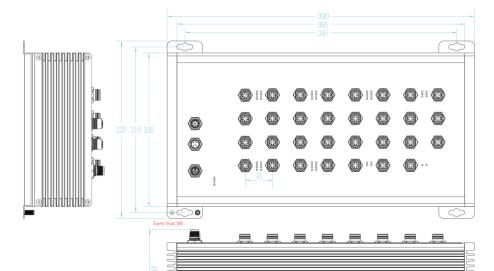
The bypass relay is set to bypass the switch to the next one when power is off to prevent network disruption. Lantech bypass caters to remain in bypass mode until the switch is completely booting up when power is back to avoid another network loss. Optional smart bypass (Up to two pairs) can be activated when switch encounters power failure or CPU hang. (-BT/-BBT model)

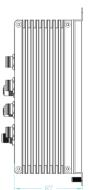
EN50155, EN45545-2; EN61373 compliance


The IP54 aluminum alloy enclosure meets with EN60529 with M12 connectors for waterproofing. With EN50155 verification along with EN45545-2 Fire & Smoke compliance, this switch is ideally suited for railway on-board/trackside, vehicle, and other rugged applications. The switch operates under wide-ranging temperatures from -40°C to 70°C (-40°F to 158°F) (EN50155 T4).



DIMENSIONS (unit=mm)







SPECIFICATIONS

Hardware Specification		
Standards	IEEE802.3 10Base-T Ethernet	
	IEEE802.3u 100Base-TX	
	IEEE802.3ab 1000Base-T	
	IEEE802.3an 10Gbase-T	
	IEEE802.3x Flow Control and Back Pressure	
	IEEE802.3ad Port trunk with LACP	
	IEEE802.1d Spanning Tree	
	IEEE802.1w Rapid Spanning Tree	
	IEEE802.1s Multiple Spanning Tree	
	IEEE802.3ad Link Aggregation Control Protocol	
	(LACP)	
	IEEE802.1AB Link Layer Discovery Protocol	
	(LLDP)	
	IEEE802.1X User Authentication (Radius)	
	IEEE802.1p Class of Service	
	IEEE802.1Q VLAN Tag	
	IEEE802.3at/af Power over Ethernet	
	Type 3 IEEE802.3bt Power over Ethernet	
	Type 4 IEEE802.3bt Power over Ethernet	
Switch	Back-plane (Switching Fabric): 168Gbps	
Architecture		
Mac Address	16K MAC address table	
Jumbo frame	10KB	
Connectors	10/100/1000T: 24 x M12 8-pole X-coded with	
	Push-Pull connectors	
	Auto MDI/MDI-X function	
	100M/1G/2.5G/5G/10G Copper: 6x M12 8-pole	

	X-coded port 25-30 with Push-Pull connectors Power Input connector: 1 x M12 5-pole Male K- coded
	Reset/USB console/USB data: 1 x M12 8-pole A-coded
	DIDO: 1 x M12 5-pole A-coded 10/100/1000T:
	Out-Of-Band connector: M12 8-pole X-coded with Push-Pull connectors
Network Cable	1000Base-T: 4-pair STP Cat5E/6 cable; 10G Copper: 4-pair STP Cat6a/7 cable
LED	Per unit: Power 1 (Green), Power 2 (Green), FAULT (Red) 100/1000T Ethernet port: Link/Activity (Green),
	Speed (Green);
	R.M. indicator (Green)
	Uplink 100M/1G/2.5G/5G/10G Copper ports:
	Speed (100M/1G: Green; 2.5G/5G/10G:
	Orange)
DI/DO	PoE: Link/Act (Green) 2 Digital Input (DI):
B1/B0	Level 0: -30~2V / Level 1: 10~30V
	Max. input current:8mA
	2 Digital Output(DO): Open collector to 80 VDC, 50mA
Operating Humidity	5% ~ 95% (Non-condensing)



Operating Temperature	-40C~70C / -40F~158F (85°C operation for 10min.)
Storage Temperature	-40°C~85°C / -40°F~185°F
Power Supply	Dual DC input 16.8~137.5VDC
Inrush Current	6A
PoE Budget (PoE model)	Internal 120W
PoE pin assignment (PoE model)	-24 model: M12 port #1~#24 (AT 30W) -22 model: M12 port #1~#20 (AT 30W) M12 port #29-#30 (BT 90W) support IEEE 802.3bt/at/af End-point, Alternative A mode
Power Consumption	Max. 65W excludes PoE load
Dimensions	IP54 Aluminum alloy case (wall mount): 390mm(W)x103mm(H)x225mm(D)
Weight	4.9kgs
Installation	Wall Mount Design
EMI & EMS	FCC Part 15 Class A EN61000-6-2

	Pioneering Industrial and IP Networks	
	EN61000-6-4	
	CE EN55032 Class A	
	CE EN55024	
	CE EN61000-4-2 (ESD) Level 3	
	CE EN61000-4-3 (RS) Level 3	
	CE EN61000-4-4 (EFT) Level 3	
	CE EN61000-4-5 ED3 (Surge) Level 3	
	CE EN61000-4-6 (CS) Level 3	
	CE EN61000-4-8 (Magnetic field) Level 3	
Verifications	EN50155/EN50121-3-2/EN50121-4;	
	EN 45545-1, EN 45545-2 Fire & Smoke	
	verification	
Stability Testing	EN61373 (Shock and Vibration)	
MTBF	114,831 hrs. (standards: IEC 62380)	
Warranty	5 years	
Bypass**	Up to two pairs Bypass modules on 10GT ports	
	to pass to next switch in case of power failure and CPU fail	
Software Specification		
Lantech OS5	Download Software Detachast	
Platform	Download Software Datasheet	
·	*Future release	

Future release **Optional

ORDERING INFORMATION

All model packages include M12 caps. For conformal coating add –C to Model Name. For optional bypass add –BT (one pair); -BBT (two pairs). For optional PTP add -PTP; For optional MacSec add -MacSec; For optional Out-Of-Band add -OOB

TPGS-H7624XT-24-54-WVI......P/N: 8361-0291

24 100/1000T w/PoE at/af + 6 100M/1G/2.5G/5G/10G M12 X-coded EN50155 OS5 Managed Ethernet Switch; 16.8V~137.5V dual input; IP54 housing; -40° C to 70° C; w/PoE & ethernet galvanic isolation

■ TPGS-H7624XT-22-54-WVI......P/N: 8361-0292

24 100/1000T w/20 PoE at/af + 6 100M/1G/2.5G/5G/10G M12 X-coded w/2 T4 PoE bt EN50155 OS5 Managed Ethernet Switch; 16.8V~137.5V dual input; IP54 housing; -40°C to 70°C; w/PoE & ethernet galvanic isolation

■ TGS-H7624XT-54-WVI......P/N: 8361-029

24 10/100/1000T + 6 100M/1G/2.5G/5G/10G Copper M12 X-coded EN50155 OS5 Managed Ethernet Switch; 16.8V~137.5VDC dual input; -40°C to 70°C; IP54 housing w/ethernet galvanic isolation

OPTIONAL ACCESSORIES

Software package

Please refer to the software datasheet

M12 Connector & Cable

Connector

■ ECONM12-08A(M)-180 8 pin M12 (Male) A-coded 180 degrees crimp type connector for reset/console/USB

■ ECONM12-05A(M)-S-180 5 pin M12 (Male) A-coded 180 degrees crimp type connector for DI/DO

■ ECONM12-08X(M)-SPEEDCON 8 pin M12 (Male) X-coded 180 degrees crimp type connector for data, Ethernet CAT6A (10G), shielded, SPEEDCON

4106-00000097-001 5 pin M12 (Female) K-coded 180 degrees screw type connector for power supply

ECONM12-05K(F)-S-180

Cable

■ ECABM12X83MSTP 8 pin M12 (Male) X-coded 180 degrees RJ45 STP cable for data, shielded, 300cm

4106-00000096-001 5 pin M12 (Female) K-coded 90 degrees 1.5M cable for power supply

ECABM12-05K(F)-90-1.5M

<u>Others</u>

4106-00000100-001 8 pin M12 (Male) A-coded 180 degrees to USB Female/male plug, 150cm

Lantech Communications Global Inc.

info@lantechcom.tw

© 2024 Copyright Lantech Communications Global Inc. All rights reserved. Updated on 7 October 2024

The revised authority rights of product specifications belong to Lantech Communications Global Inc.

In a continuing effort to improve and advance technology, product specifications are subject to change without notice.